WEEKLY ECONOMIC COMMENTARY



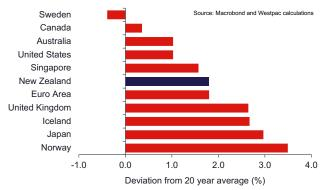
5 Feb 2024 | Westpac Economics Team | westpac.co.nz/economics | economics@westpac.co.nz

Horses for courses

Recent weeks have seen markets become challenged on their very strong view that now central bank policy rates have peaked, there should be a sudden significant reduction in policy interest rates. Markets have generally held the view that the central bank policy rate cycle will continue to be synchronised. Hence policy easing is expected to come from most jurisdictions at around the same time and be delivered by a similar magnitude. The challenge to these views is coming on two fronts: firstly, on the timing of the first policy rate cut; and secondly on the extent of policy easing in 2024 and beyond.

Central banks have tended to push back on the idea of near-term policy easing and in the case of Japan, expectations are growing of an increase in the policy rate (finally!) out of negative territory. In most jurisdictions, inflation remains relatively high or has fallen due to factors that might prove transitory. The central banks of the US, Canada and the UK have all recently indicated caution on reducing rates too soon even though in some cases (especially the US and Canada) core inflation has dropped off more significantly than other advanced economy jurisdictions.

Core inflation relative to 20 year average, advanced economies

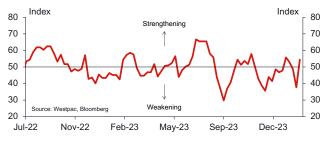


New Zealand fits into the category of advanced economies where core inflation remains stubbornly

Key views

Last 3 months	Next 3 months	Next year
→	→	71
7	→	71
7	7	Ψ
7	71	→
7	71	7
7	→	71
71	→	7
	months y y y y y n	months months

Westpac New Zealand Data Pulse Index



Key data and event outlook

Event
RBA Monetary Policy Decision and SMP
NZ labour market statistics, December quarter
NZ selected price indexes, January
RBNZ Governor Orr to speak on inflation remit
RBNZ Monetary Policy Statement and OCR
NZ selected price indexes, February
RBA Monetary Policy Decision and SMP
FOMC Meeting (Announced 21 Mar NZT)
GDP, December quarter
QSBO business survey, March quarter
RBNZ Monetary Policy Review
NZ Selected price indexes, Mar
NZ labour market statistics, March quarter
FOMC Meeting (Announced 2 May NZT)

high. The RBNZ noted this when their Chief Economist updated markets on the RBNZ's thinking last week. He emphasised that non-tradables inflation still hovers around 6% and is falling only very slowly. We also saw evidence of core inflation stickiness in recent business surveys - for example the ANZ Business Outlook measure of pricing intentions in January continued its very recent rising trend and might suggest inflation could get stuck around the 4% level for a while. Other business surveys such as the long running Quarterly Survey of Business Opinion paint a similar picture. Hence, despite market expectations that the RBNZ will move to reduce rates at around the same time as other major economies, we continue to see it more likely that NZ will need to endure the current 5.5% OCR for all of 2024 based on what we see right now. We think the world has graduated from the time where every country gets a similar interest rate. Looking forward it will be horse for courses and individual country circumstances will determine the timing and magnitude of policy adjustment.

Consumer prices vs business pricing intentions

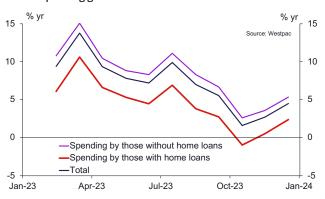


We remain alert to signs that the inflation dam might break as we head through the year. It is certainly the case that economic momentum in New Zealand remains weak. This should generate lower inflation outcomes in the period ahead – although we have been waiting a while for this the happen. The housing market still is not showing signs of a summer bounce – although the population pressures continue and should increasingly be felt as we head through the year. The government is yet to definitively chart its course for fiscal policy and the taxation policies to be applied to housing investors. Hence investors remain on the sidelines and real estate activity remains more than seasonally weak.

We got some data on household living costs this week that confirm the story that especially mortgaged households remain under the pump. While consumer price inflation slowed to 4.7% in the year to December, household living costs rose by 7% - much higher than the 5% growth in disposable incomes over 2023 (see our chart of the week). High and rising mortgage rates explain much of the difference – especially as borrowers have transitioned onto higher rates in the last year.

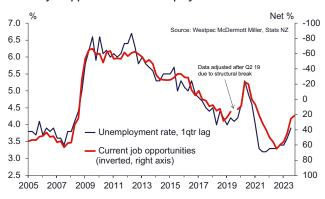
We see the impact of higher mortgage rates quite clearly in Westpac New Zealand's new tracker of spending on Westpac issued cards. Spending in the final quarter of 2023 was up just 4% on a year earlier for all households. But there is a clear divergence between the spending trends of unmortgaged households was up by 5% whereas it was only 2% by those with mortgages. The mortgaged households will remain under pressure for the foreseeable future. While we are a fair way through the mortgage repricing cycle there is still perhaps another 80 basis points or so to run (depending on what happens to mortgage rates over the balance of 2024).

Annual spending growth



This week will see the release of the Q4 Labour market data which will be another important indicator of the future resiliency (or lack thereof) of the New Zealand household. We anticipate another tick higher in the unemployment rate to 4.3% (slightly above the RBNZ's estimate).

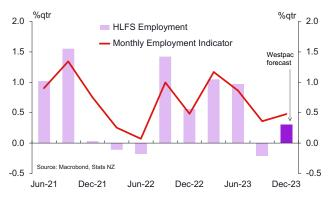
Current job opportunities vs unemployment rate



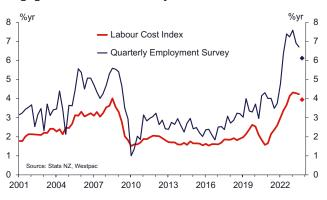
Employment growth should tick up given indicators of ongoing demand for labour in the context of a significant increase in the working age population in turn driven by strong net migration inflows. But it looks like labour supply is strong than demand – hence the rising unemployment rate. Wage growth has passed its peak and should move a bit lower, as both skill shortages and cost-of-living pressures have eased. The unemployment rate will be a key focus for the RBNZ this year as it assesses the sustainability of the move lower in core inflation pressures that we hope for (and expect). Without

an ongoing and significant rise in the unemployment rate and reduction in wages growth it will be hard for core inflation pressures to fall as much as required.

Quarterly employment growth



Wage growth, all sectors ordinary time

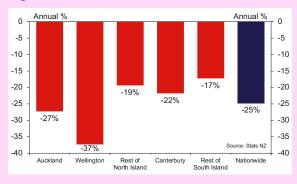


Kelly Eckhold, Chief Economist

Chart of the week.

The current multi-decade high in population growth is adding to the pressure on housing supply. That's been seen most clearly in rents, which have been rising rapidly in areas like Auckland. However, at the same time as population growth has surged, the number of new building projects coming to market has been dropping fast residential consent issuance has fallen by 25% over the past year in response to large increases in build costs and interest rates. There is still a large amount of work currently in train, but with fewer new projects coming to market, a slow down in home building is coming. In terms of population pressures, Auckland has made a lot of progress in addressing the housing shortages that developed in the years prior to the pandemic, but still needs to keep building at a brisk pace to keep up with the current population inflows. However, in many other parts of the country, home building has not kept up with population growth. And with building activity now turning down, the resulting pressure on housing supply is set to continue for several years.

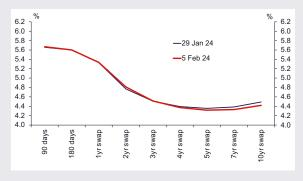
Regional consent issuance



Fixed versus floating for mortgages.

With inflation dropping back, we don't expect that the RBNZ will take the OCR higher and markets are pricing in rate cuts. Fixing for a shorter term would provide borrowers with greater flexibility if mortgage rates fall later this year. However, for borrowers who favour certainty, at current fixed rates we see value in fixing for as long as two years.

NZ interest rates



Global wrap

North America.

The FOMC left the funds rate on hold at its first meeting of the year, and the forward guidance was softened, with the removal of the previous reference to the potential for further policy tightening. Nevertheless, the FOMC was still more hawkish than analysts expected, with the statement and comments from Chair Powell indicating that they did not expect that they would have enough confidence in the inflation outlook to begin reducing the funds rate by the time of the March meeting. That saw analysts pushing back the expected start of the easing cycle from March to May. The shift in market pricing was endorsed by January's payrolls report which revealed much stronger than expected jobs growth of 353k over the month, along with large upwards revisions to history. With only limited data on the calendar this week, the focus will be on comments from the large number of Fed speakers.

Asia-Pacific.

Inflation in Australia has slowed more rapidly than expected, slipping to 4.1% in the year to December below the RBA's forecast and the lowest rate since 2021. The cooling in inflation is expected to continue over the year ahead. Looking at domestic demand, the latest retail sales report was soft, with nominal spending rising by only 0.5% in the December quarter. With inflation and demand cooling, we expect the RBA will keep rates on hold at Tuesday's policy meeting. However, they are unlikely to completely rule out any further tightening. In China, the latest PMIs pointed to a sluggish start to the year. Despite lifting slightly, the manufacturing index remained in contractionary territory with softness in domestic spending offsetting a modest rise in external demand. Conditions are a little firmer outside of the manufacturing sector, but they are still soft (especially in sectors like construction). Overall, weakness in the PMIs reinforces that further stimulus will be needed.

Other.

The Bank of England left the bank rate unchanged at its February meeting in a split decision, with two members voting for another hike and one voting for a cut. The BOE's previous tightening bias was dropped, with the statement instead signalling an extended period of restrictive policy. Over in the eurozone, the December quarter GDP report showed that the region has only just skirted recession – economic output was flat over the quarter, and rose by only 0.1% over the past year. On the prices front, headline inflation has slowed to 2.8% with core dropping to 3.3%. The situation in the Middle East remains volatile, with the US and US launching further strikes on Houthi targets. Even so, oil prices have remained capped at this stage.

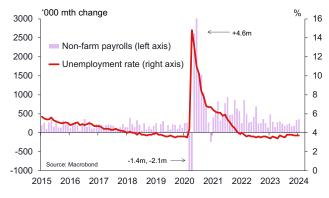
Trading partner real GDP (calendar years)

	An	nual avera	ıge % chaı	nge
	2022	2023	2024	2025
Australia	3.8	2.0	1.3	2.2
China	3.0	5.3	5.3	5.0
United States	2.1	2.4	1.4	1.3
Japan	1.1	1.7	0.9	0.9
East Asia ex China	4.5	3.4	4.2	4.3
India	6.8	6.4	6.4	6.4
Euro Zone	3.5	0.6	1.1	1.1
United Kingdom	4.0	0.4	0.5	1.3
NZ trading partners	3.3	3.4	3.3	3.4
World	3.4	3.2	3.0	2.9

Australian & US interest rate outlook

	2-Feb	Jun-24	Dec-24	Dec-25
Australia				
Cash	4.35	4.35	3.85	3.10
90 Day BBSW	4.32	4.47	3.97	3.30
3 Year Swap	3.74	4.10	4.00	3.50
3 Year Bond	3.56	3.90	3.80	3.30
10 Year Bond	3.98	4.30	4.15	4.00
10 Year Spread to US (bps)	9	10	5	0
US				
Fed Funds	5.375	4.875	4.375	3.375
US 10 Year Bond	3.89	4.20	4.10	4.00

US non-farm payrolls and unemployment rate



Australian CPI inflation



Financial markets wrap

Interest rates.

NZ swap rates will start this week with upward momentum, following a large positive surprise from the monthly US jobs data on Friday night. That caused US swap rates to jump 10-15bp, and NZ rates are likely to follow suit today, albeit in dampened fashion. That will still leave the NZ 2yr swap stuck in the narrow sideways range which has prevailed since early January, between 4.67% and 4.86%, but will add a glimmer of upside risk for the week ahead. For the month ahead, we see 5.00% as a reasonable ceiling.

Markets are giving no chance to an RBNZ OCR easing on 28 February, and the 40% chance assigned to the May meeting will probably be reduced today. Our economists forecast the first cut to be in February 2025.

While NZ economic data over the past few months has been softer (inflation, labour, GDP), RBNZ Chief Economist Conway downplayed some of that and emphasised vigilance on upside inflation risks in a recent speech. We are looking forward to RBNZ Governor Orr's speech on 16 February. Ahead of that, there's event risk from NZ Q4 labour data on Wednesday, and offshore, the RBA on Tuesday will almost surely remain on hold but could ruffle markets via its commentary.

Foreign exchange.

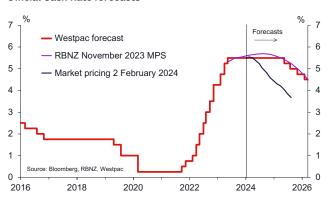
NZD/USD reversed sharply lower on Friday following the US jobs data which boosted the US dollar. It is now sitting at the bottom of a two-week old range at 0.6060, and vulnerable to falling further to around 0.6000 during the week ahead.

Apart from the strong USD, there's NZ labour data for Q4 this week which could ruffle NZD/USD. Markets are expecting an unemployment rate of 4.3% - any higher would see the NZD fall in response, while Westpac's pick of 4.2% would probably do the opposite.

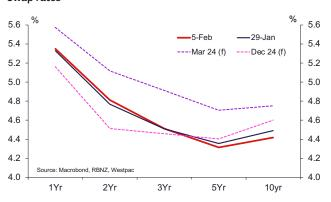
Further ahead, we are more upbeat about the NZD's prospects. If the Fed starts easing before the RBNZ (which our economists forecast), interest rate differentials should favour NZD/USD, a recovery back above 0.6300 by Q2 is plausible. In the meantime, any dips to the 0.6000 area would be worthy of consideration by exporters looking to hedge receipts.

NZD/AUD has been rangebound since June, inside 0.9150-0.9400, although that range has tightened since early December to 0.9250-0.9350. It is currently mid-range at 0.9310, and we will be watching for a breakout to guide our medium-term directional view. NZ jobs data and the RBA this week, the RBNZ at month end, and ongoing developments in China will be important determinants.

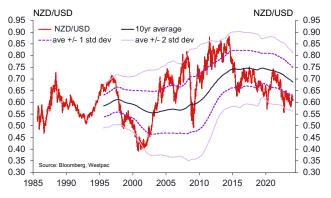
Official Cash Rate forecasts



Swap rates



NZD/USD vs rolling 10yr average



FX recent developments

	F'cast				
	Spot	3mth range	5yr range	5yr avg	Dec-24
USD	0.606	0.588-0.635	0.555-0.743	0.652	0.63
AUD	0.931	0.915-0.937	0.873-0.992	0.933	0.90
EUR	0.561	0.549-0.572	0.517-0.637	0.585	0.55
GBP	0.480	0.478-0.497	0.464-0.544	0.508	0.49
JPY	89.9	88.1-91.2	61.3-91.2	78.0	86.5

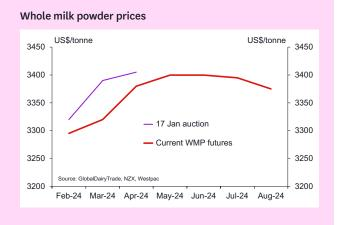
The week ahead

NZ GlobalDairyTrade auction, whole milk powder prices

Feb 7, Last: +1.7%, Westpac f/c: -1%

We expect a small drop in whole milk powder prices (WMP) at the upcoming auction. Our pick reflects both the results of the last mini (GDT Pulse) auction and the prices indicated by the futures market.

Milk production in New Zealand has so far been up on last season, which will have eased concerns that the El Niño weather pattern would lead to a shortfall of supply on the world market. The strength of demand from China remains uncertain, but the Lunar New Year means that this month's auctions may not be representative anyway.



NZ Q4 labour market surveys

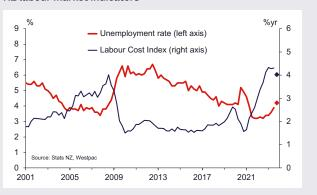
Feb 7, Unemployment rate, Last: 3.9%, Westpac f/c: 4.2% Feb 7, Labour Cost Index, Last: 0.8%, Westpac f/c: 0.8%

We expect a further rise in the unemployment rate for the December quarter, from 3.9% to 4.2%. Labour shortages are now clearly easing, as higher interest rates have contributed to a softening in demand. Strong net migration is driving a rise in both employment and the labour force, but the former is not keeping pace with the latter.

Similarly, wage growth now looks to have passed its peak, as both skill shortages and cost-of-living pressures have eased.

Our forecasts are in line with the Reserve Bank's most recent projections, so they don't alter our near-term outlook for monetary policy. Although employment is no longer directly in the RBNZ's mandate, it still provides a useful guide as to how hot the economy is running, and in turn the degree of future inflation pressures.

NZ labour market indicators

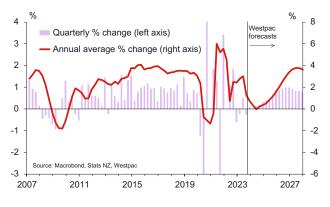


Economic and financial forecasts

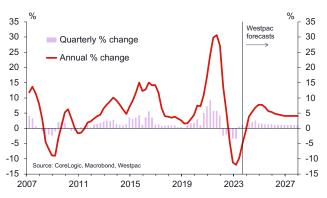
Economic indicators	Quarterly % change			Annual % change				
	Sep-23	Dec-23	Mar-24	Jun-24	2022	2023	2024	2025
GDP (production)	-0.3	0.1	0.0	0.1	2.4	0.7	0.3	1.6
Consumer price index	1.8	0.5	0.9	0.6	7.2	4.7	3.1	2.5
Employment change	-0.2	0.2	-0.1	0.0	1.7	2.1	-0.2	1.2
Unemployment rate	3.9	4.2	4.6	5.0	3.4	4.2	5.5	5.1
Labour cost index (all sectors)	1.1	0.8	0.8	0.7	4.1	4.0	3.2	2.6
Current account balance (% of GDP)	-7.6	-7.1	-6.5	-6.2	-8.8	-7.1	-5.2	-4.0
Terms of trade	-0.6	-1.7	2.6	2.2	-4.2	-3.5	9.6	5.8
House price index	2.1	1.0	1.5	2.0	-11.2	1.0	8.0	6.4

Financial forecasts	End of quarter					End o	fyear	
	Sep-23	Dec-23	Mar-24	Jun-24	2022	2023	2024	2025
OCR	5.50	5.50	5.50	5.50	4.25	5.50	5.50	4.50
90 day bank bill	5.66	5.65	5.60	5.60	4.26	5.65	5.50	4.50
2 year swap	5.53	5.28	5.10	4.95	5.10	5.28	4.50	4.00
5 year swap	4.90	4.84	4.70	4.60	4.67	4.84	4.40	4.10
10 year bond	4.87	5.09	4.85	4.80	4.31	5.09	4.70	4.35
TWI	70.6	70.8	71.0	70.4	70.8	70.8	69.6	68.1
NZD/USD	0.61	0.60	0.62	0.62	0.60	0.60	0.63	0.64
NZD/AUD	0.92	0.93	0.92	0.91	0.92	0.93	0.90	0.87
NZD/EUR	0.56	0.56	0.57	0.56	0.59	0.56	0.55	0.54
NZD/GBP	0.48	0.49	0.50	0.50	0.51	0.49	0.49	0.49

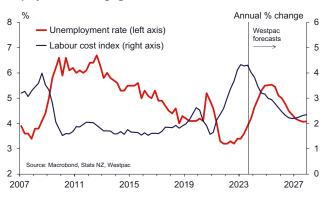
GDP growth



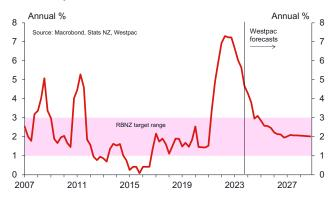
House prices



Employment and wage growth



Consumer price inflation



Data calendar

		Last		Westpac forecast	Risk/Comment
Mon 05					
NZ	Jan ANZ commodity prices	2.4%	-	2.0%	Further rebound in dairy prices in January.
Aus	Dec trade in goods balance, \$bn	11.4	10.5	10.5	Imports likely to normalise, +4%, after sharp Nov fall, -7.9%.
	Jan ANZ job ads	0.1%	-	-	Downtrend well established, more declines to come this year
	Jan MI inflation gauge %yr	5.2%	-	-	Meaningfully above official gauges, Q4 CPI at 4.1%yr.
Chn	Jan Caixin services PMI	52.9	53.0	-	Capturing optimistic views, somewhat at odds with NBS.
Eur	Feb Sentix investor confidence	-15.8	-	-	Sentiment in a fragile state as global uncertainties persist.
	Dec PPI %yr	-8.8%	-	-	Moving past its nadir at a measured pace.
US	Jan ISM non-manufacturing	50.5	52.1	_	Employment and price gauge will be of particular interest.
	Senior Loan Officer Opinion Survey	-	-	-	Loan demand is crimping as standards tighten.
Tue 06					
NZ	Waitangi Day	-	-	-	Public holiday; markets closed.
Aus	Q4 real retail sales	0.2%	0.1%	flat	Poor finish to a weak year.
	RBA Policy Decision	4.35%	4.35%	4.35%	Disinflation encouraging, but further progress is needed
	RBA Statement on Monetary Policy	_	_	-	before RBA can be confident in inflation's return to target.
Jpn	Dec household spending %yr	-2.9%	-2.0%	-	Notably weak, as real cash earnings remain negative.
Eur	Dec retail sales	-0.3%	-	-	Struggling to make any headway as pressures linger.
US	Fedspeak	_	_	-	Mester, Kashkari, Collins.
Wed 07	1				
NZ	GlobalDairyTrade auction (WMP)	1.7%	_	-1.0%	Futures prices have dipped; El Niño fears may be easing.
	Q4 unemployment rate	3.9%	4.3%	4.2%	Unemployment continuing to rise from its historic lows
	Q4 employment	-0.2%	0.3%	0.3%	with job creation falling behind population growth.
	Q4 LCI wage inflation (pvt, ord. time)	0.8%	0.8%	0.8%	Labour shortages are easing and inflation is cooling.
Chn	Jan foreign reserves US\$bn	3238	_	-	Authorities focused on sustainability of TWI, not USD/CNY.
US	Dec trade balance \$bn	-63.2	-62.3	-	Deficit continues to narrow, supported by services exports.
	Fedspeak	-	-	_	Harker, Kugler, Collins Barkin, Bowman.
Thu 08					
Jpn	Dec current account balance ¥bn	1925.6	1007.7	_	Surplus remains at an elevated level.
Chn	Jan PPI %yr	-2.7%	-2.6%	-	Excess capacity putting downward pressure on upstream
	Jan CPI %yr	-0.3%	-0.5%	_	prices, while consumer demand remains weak.
US	Dec consumer credit \$bn	23.8	16.5	-	Short-term bounce in credit card debt during year-end.
	Initial jobless claims	224k	-	_	To remain at a relatively low level, for now.
	Dec wholesale inventories	0.4%	-	_	Final estimate.
	Fedspeak	_	-	-	Barkin.
Fri 09					
Aus	RBA Governor Bullock	_	_	_	Appearing before House of Representatives.
Chn	Jan new loans, CNYbn	1170.9	4500.0	_	Due between Feb 9-15. Year opening bounce anticipated
			9.2%		as policy seeks to build confidence.

CONTACT

Westpac Economics Team | westpac.co.nz/economics | economics@westpac.co.nz

Kelly Eckhold, Chief Economist | +64 9 348 9382 | +64 21 786 758 | kelly.eckhold@westpac.co.nz

Satish Ranchhod, Senior Economist | +64 9 336 5668 | +64 21 710 852 | satish.ranchhod@westpac.co.nz

Darren Gibbs, Senior Economist | +64 9 367 3368 | +64 21 794 292 | darren.gibbs@westpac.co.nz

Michael Gordon, Senior Economist | +64 9 336 5670 | +64 21 749 506 | michael.gordon@westpac.co.nz

Paul Clark, Industry Economist | +64 9 336 5656 | +64 21 713 704 | paul.clark@westpac.co.nz

Imre Speizer, Market Strategist | +64 9 336 9929 | +64 21 769 968 | imre.speizer@westpac.co.nz

Past performance is not a reliable indicator of future performance. The forecasts given in this document are predictive in character. Whilst every effort has been taken to ensure that the assumptions on which the forecasts are based are reasonable, the forecasts may be affected by incorrect assumptions or by known or unknown risks and uncertainties. The ultimate outcomes may differ substantially from these forecasts.

DISCLAIMER

Things you should know.

Westpac Institutional Bank is a division of Westpac Banking Corporation ABN 33 007 457 141 ('Westpac').

Disclaimer.

This material contains general commentary, and market colour. The material does not constitute investment advice. Certain types of transactions, including those involving futures, options and high yield securities give rise to substantial risk and are not suitable for all investors. We recommend that you seek your own independent legal or financial advice before proceeding with any investment decision. This information has been prepared without taking account of your objectives, financial situation or needs. This material may contain material provided by third parties. While such material is published with the necessary permission none of Westpac or its related entities accepts any responsibility for the accuracy or completeness of any such material. Although we have made every effort to ensure the information is free from error, none of Westpac or its related entities warrants the accuracy, adequacy or completeness of the information, or otherwise endorses it in any way. Except where contrary to law, Westpac and its related entities intend by this notice to exclude liability for the information. The information is subject to change without notice and none of Westpac or its related entities is under any obligation to update the information or correct any inaccuracy which may become apparent at a later date. The information contained in this material does not constitute an offer, a solicitation of an offer, or an inducement to subscribe for, purchase or sell any financial instrument or to enter a legally binding contract. Past performance is not a reliable indicator of future performance. Whilst every effort has been taken to ensure that the assumptions on which the forecasts are based are reasonable, the forecasts may be affected by incorrect assumptions or by known or unknown risks and uncertainties. The ultimate outcomes may differ substantially from these forecasts.

Country disclosures.

Australia: Westpac holds an Australian Financial Services Licence (No. 233714). This material is provided to you solely for your own use and in your capacity as a wholesale client of Westpac.

New Zealand: In New Zealand, Westpac Institutional Bank refers to the brand under which products and services are provided by either Westpac or Westpac New Zealand Limited ("WNZL"). Any product or service made available by WNZL does not represent an offer from Westpac or any of its subsidiaries (other than WNZL). Neither Westpac nor its other subsidiaries guarantee or otherwise support the performance of WNZL in respect of any such product. The current disclosure statements for the New Zealand branch of Westpac and WNZL can be obtained at the internet address www.westpac.co.nz.

China, Hong Kong, Singapore and India: This material has been prepared and issued for distribution in Singapore to institutional investors, accredited investors and expert investors (as defined in the applicable Singapore laws and regulations) only. Recipients in Singapore of this material should contact Westpac Singapore Branch in respect of any matters arising from, or in connection with, this material. Westpac Singapore Branch holds a wholesale banking licence and is subject to supervision by the Monetary Authority of Singapore. Westpac Hong Kong Branch holds a banking license and is subject to supervision by the Hong Kong Monetary Authority. Westpac Hong Kong branch also holds a license issued by the Hong Kong Securities and Futures Commission (SFC) for Type 1 and Type 4 regulated activities. This material is intended only to "professional investors" as defined in the Securities and Futures Ordinance and any rules made under that Ordinance. Westpac Shanghai and Beijing Branches hold banking licenses and are subject to supervision by the China Banking and Insurance Regulatory Commission (CBIRC). Westpac Mumbai Branch holds a banking license from Reserve Bank of India (RBI) and subject to regulation and supervision by the RBI.

UK: The contents of this communication, which have been prepared by and are the sole responsibility of Westpac Banking Corporation London and Westpac Europe Limited. Westpac (a) has its principal place of business in the United Kingdom at Camomile Court, 23 Camomile Street, London EC3A 7LL, and is registered at Cardiff in the UK (as Branch No. BR00106), and (b) authorised and regulated by the Australian Prudential Regulation Authority in Australia. Westpac is authorised in the United Kingdom by the Prudential Regulation Authority. Westpac is subject to regulation by the Financial Conduct Authority and limited regulation by the Prudential Regulation Authority. Details about the extent of our regulation by the Prudential Regulation Authority are available from us on request. Westpac Europe Limited is a company registered in England (number 05660023) and is authorised by the Prudential Regulation Authority and regulated by the Financial Conduct Authority and the Prudential Regulation Authority.

This communication is being made only to and is directed at (a) persons who have professional experience in matters relating to investments who fall within Article 19(5) of the Financial Services and Markets Act 2000 (Financial Promotion) Order 2005 (the "Order") or (b) high net worth entities, and other persons to whom it may otherwise lawfully be communicated, falling within Article 49(2)(a) to (d) of the Order (all such persons together being referred to as "relevant persons"). Any person who is not a relevant person should not act or rely on this communication or any of its contents. The investments to which this communication relates are only available to and any invitation, offer or agreement to subscribe, purchase or otherwise acquire such investments will be engaged in only with, relevant persons. Any person who is not a relevant person should not act or rely upon this communication or any of its contents. In the same way, the information contained in this communication is intended for "eligible counterparties" and "professional clients" as defined by the rules of the Financial Conduct Authority and is not intended for "retail clients". With this in mind, Westpac expressly prohibits you from passing on the information in this communication to any third party. In particular this communication and, in each case, any copies thereof may not be taken, transmitted or distributed, directly or indirectly into any restricted jurisdiction. This communication is made in compliance with the Market Abuse Regulation (Regulation(EU) 596/2014).

Investment recommendations disclosure.

The material may contain investment recommendations, including information recommending an investment strategy. Reasonable steps have been taken to ensure that the material is presented in a clear, accurate and objective manner. Investment Recommendations for Financial Instruments covered by MAR are made in compliance with Article 20 MAR. Westpac does not apply MAR Investment Recommendation requirements to Spot Foreign Exchange which is out of scope for MAR.

Unless otherwise indicated, there are no planned updates to this Investment Recommendation at the time of publication. Westpac has no obligation to update, modify or amend this Investment Recommendation or to notify the recipients of this Investment Recommendation should any information, including opinion, forecast or estimate set out in this Investment Recommendation change or subsequently become inaccurate.

Westpac will from time to time dispose of and acquire financial instruments of companies covered in this Investment Recommendation as principal and act as a market maker or liquidity provider in such financial instruments.

Westpac does not have any proprietary positions in equity shares of issuers that are the subject of an investment recommendation.

Westpac may have provided investment banking services to the issuer in the course of the past 12 months.

Westpac does not permit any issuer to see or comment on any investment recommendation prior to its completion and distribution.

Individuals who produce investment recommendations are not permitted to undertake any transactions in any financial instruments or derivatives in relation to the issuers covered by the investment recommendations they produce.

Westpac has implemented policies and procedures, which are designed to ensure conflicts of interests are managed consistently and appropriately, and to treat clients fairly.

The following arrangements have been adopted for the avoidance and prevention of conflicts in interests associated with the provision of investment recommendations.

- (i) Chinese Wall/Cell arrangements;
- (ii) physical separation of various Business/Support Units;
- (iii) and well defined wall/cell crossing procedures;
- (iv) a "need to know" policy;
- documented and well defined procedures for dealing with conflicts of interest;
- (vi) steps by Compliance to ensure that the Chinese Wall/Cell arrangements remain effective and that such arrangements are adequately monitored.

U.S: Westpac operates in the United States of America as a federally licensed branch, regulated by the Office of the Comptroller of the Currency. Westpac is also registered with the US Commodity Futures Trading Commission ("CFTC") as a Swap Dealer, but is neither registered as, or affiliated with, a Futures Commission Merchant registered with the US CFTC. Westpac Capital Markets, LLC ('WCM'), a wholly-owned subsidiary of Westpac, is a broker-dealer registered under the U.S. Securities Exchange Act of 1934 ('the Exchange Act') and member of the Financial Industry Regulatory Authority ('FINRA'). This communication is provided for distribution to U.S. institutional investors in reliance on the exemption from registration provided by Rule 15a-6 under the Exchange Act and is not subject to all of the independence and disclosure standards applicable to debt research reports prepared for retail investors in the United States. WCM is the U.S. distributor of this communication and accepts responsibility for the contents of this communication. All disclaimers set out with respect to Westpac apply equally to WCM. If you would like to speak to someone regarding any security mentioned herein, please contact WCM on +1 212 389 1269. All disclaimers set out with respect to Westpac apply equally to WCM.

Investing in any non-U.S. securities or related financial instruments mentioned in this communication may present certain risks. The securities of non-U.S. issuers may not be registered with, or be subject to the regulations of, the SEC in the United States. Information on such non-U.S. securities or related financial instruments may be limited. Non-U.S. companies may not subject to audit and reporting standards and regulatory requirements comparable to those in effect in the United States. The value of any investment or income from any securities or related derivative instruments denominated in a currency other than U.S. dollars is subject to exchange rate fluctuations that may have a positive or adverse effect on the value of or income from such securities or related derivative instruments.

The author of this communication is employed by Westpac and is not registered or qualified as a research analyst, representative, or associated person under the rules of FINRA, any other U.S. self-regulatory organisation, or the laws, rules or regulations of any State. Unless otherwise specifically stated, the views expressed herein are solely those of the author and may differ from the information, views or analysis expressed by Westpac and/or its affiliates.

