WESTPAC ECONOMIC BULLETIN

NZD update.

13 September 2023

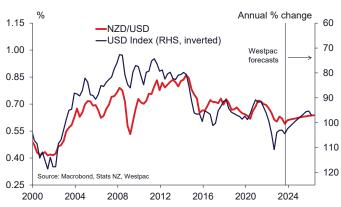
Kelly Eckhold, Chief Economist ↓ +64 9 348 9382 | @kellyenz ★ kelly.eckhold@westpac.co.nz

Risks for the New Zealand dollar looking forward.

- We see risks to the view that the NZD appreciates over the next year despite expected USD weakness.
- Increasing signs that growth is slowing combined with the weak commodity price outlook is a key risk.
- Further depreciation of 10% on a trade weighted basis is plausible.
- The performance of the Chinese economy next year will likely be key in determining the extent of the downside risks to the NZD.
- An increase in risk perceptions could also add to downside risks – particularly in light of New Zealand's large current account deficit.
- New Zealand's relatively high interest rates could provide some support at the margin if New Zealand's yield advantage persists in a weak terms of trade situation.

Context and Westpac's medium term New Zealand dollar view.

Our baseline NZD/USD view has been for gradual appreciation over the coming years. This is because we anticipate depreciation of the US dollar from its relatively elevated levels as the Fed's easing cycle comes into view. The generally strong inverse relationship between the US dollar and the NZ dollar supports that broad view. New Zealand interest rates are expected to remain elevated for a while as the RBNZ fights to bring the still too high level of inflation back to its 1-3% target which also provides support for the NZD.

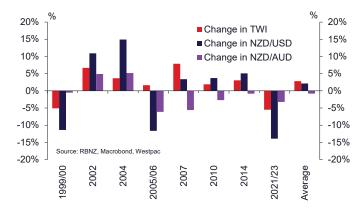


The RBNZ's task in controlling inflation pressures in this cycle has been complicated by the weakness in the NZD even while the RBNZ has increased the Official Cash Rate (OCR) by an unprecedented amount since 2021. In this tightening cycle the

NZD/USD versus the USD Index

NZD has fallen by over 5% on a trade weighted basis and by around 14% and 3% versus the key USD and AUD currencies. This is a weaker performance than the historical average NZD performance in past tightening cycles over the OCR period.

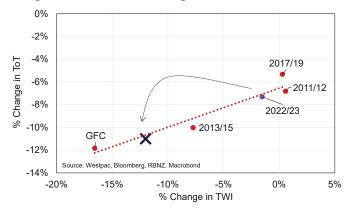
The exchange rate often rises when rates rise



Some potential risks to the core view.

One factor that has undermined the NZD this cycle has been weakness in the Chinese economy which has driven a significant fall in New Zealand's commodity export prices – particularly for dairy products and in the logging industry. Thus far in this cycle export prices have fallen by around 8% from the peak of the price cycle back in early 2022 while the terms of trade more broadly have fallen by 7%. Given recent changes in commodity prices, these declines are likely to extend in the September quarter.

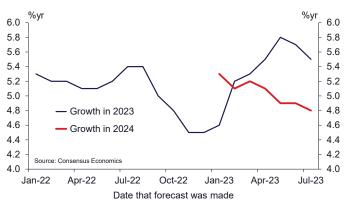
Thus far the exchange rate has broadly tracked what might have been expected given the fall in the terms of trade. The chart above shows the historical relationship between changes in the terms of trade and the New Zealand dollar Trade weighted Index from peak to trough in terms of trade cycles experienced since the 2000's. As should be expected there is a positive relationship between the terms of trade and the exchange rate with the experience this time sitting "right on the line".



Change in terms of trade vs % change in TWI

However, it is useful to consider the future risks here. Most forecasters currently see commodity prices and the terms of trade bottoming out close to the current level and some improvement towards the end of 2024. In that scenario it's easy to see how the bulk of the exchange rate adjustment might be behind us. However, this might not be the case given the significant uncertainties in the Chinese economy as well as the potential for weaker global growth coming from past (and potential future) monetary tightening required to bring down persistently elevated inflation. Forecasts for the Chinese economy continue to be uncertain and are being revised down. Much hinges on the capacity and willingness of the Chinese authorities to take substantive policy steps to offset what appears to be significant weakness among Chinese consumers, high unemployment and a large negative output gap that is generating deflation.

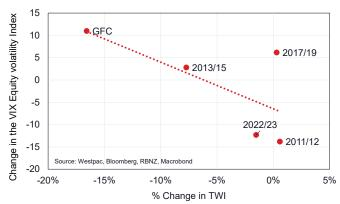
China GDP growth - market forecasts



So, what might that downside risk mean for the NZD? We can get a clue by considering that historical relationship between changes in the terms of trade and the exchange rate in downcycles. So far, the cycle we are experiencing has been fairly moderate – similar to the falls seen in 2011/12 but less than experienced in the Global Financial Crisis period and in 2013/15 (when dairy prices, in particular, fell significantly). If we were to see export prices and the terms of trade fall further in line with those episodes – i.e., by another 4% or so – then the implication would be further weakening of the NZD. In such a scenario, we could see another 10% fall in the TWI and NZD/USD.

The risk environment might also help motivate NZD depreciation. We can see an inverse relationship between increased risk aversion in markets and the performance of the NZD. Its plausible that the scenario of an increase in risk aversion offshore, combined with ongoing weakness in the terms of trade and New Zealand's high current account deficit, could prompt investors to reassess the risks of investing in the NZD. This would lead to a depreciation of the NZD to equalise the expected return from investing in New Zealand compared to comparable investments offshore.

Change in Equity market volatility vs % change in TWI



The silver lining of such a scenario could be to promote faster and more significant economic rebalancing and a reduced current account deficit. We can see this in past downturns in the terms of trade where episodes involving larger NZD adjustments are associated with greater current account adjustment. This is because the underlying shock driving both the terms of trade and the exchange rate prompts weakness in domestic consumption and ultimately reduced imports and an improved trade balance.



Change in Current Account vs % change in TWI

So, might the relatively high level of New Zealand interest rates hold the NZD up? The answer to that is "perhaps at the margin". We can certainly see a positive relationship between the changes in the New Zealand-Australia cash rate differential and the performance of the NZD during episodes of terms of trade weakness. Westpac's forecast is for New Zealand interest rates to remain high compared to Australian interest rates for the foreseeable future. We still see a further rate hike from the RBNZ in November and then unchanged interest rates until August 2024 while in Australia the RBA cash rate is expected to have peaked at 4.1% and not likely to fall until September 2024. However, this yield advantage is not expected to significantly grow from here which might limit the extent of additional support we might expect for the NZD. And in any case, it's possible that scenarios involving a significantly weaker terms of trade than currently forecast might not be ones where the New Zealand-Australia cash rate differential remains as high as we currently forecast.



Change in RBNZ-RBA cash rate spread vs % change in TWI

Contact the Westpac economics team

Kelly Eckhold, Chief Economist 🐛 +64 9 348 9382

Satish Ranchhod, Senior Economist +64 9 336 5668

Darren Gibbs, Senior Economist **L** +64 9 367 3368

Nathan Penny, Senior Agri Economist **L** +64 9 348 9114

Paul Clark, Industry Economist +64 9 336 5656

Shania Bonenkamp, Graduate 🔀 shania.bonenkamp@westpac.co.nz Any questions email: 🔀 economics@westpac.co.nz

Disclaimer

Things you should know

Westpac Institutional Bank is a division of Westpac Banking Corporation ABN 33 007 457 141 ('Westpac').

Disclaimer

Disclaimer This material contains general commentary, and market colour. The material does not constitute investment advice. Certain types of transactions, including those involving futures, options and high yield securities give rise to substantial risk and are not suitable for all investors. We recommend that you seek your own independent legal or financial advice before proceeding with any investment decision. This information has been prepared without taking account of your objectives, financial situation or needs. This material may contain material provided by third parties. While such material is published with the necessary permission none of Westpac or its related entities accepts any responsibility for the accuracy or completeness of any such material. Although we have made every effort to ensure the information is free from error, none of Westpac or its related entities accuracy, adequacy or completeness of the information, or otherwise endorses it in any way. Except where contrary to law, Westpac and its related entities intend by this notice to exclude liability for the information. The information is subject to change without notice and none of Westpac or its related entities is under any obligation to update the information or correct any inaccuracy which may become apparent at a later date. The information contained in this material does not constitute an offer, a solicitation of an loffer, or an inducement to subscribe for, purchase or sell any financial instrument or to enter a legally binding contract. Past performance is not a reliable indicator of future performance. Whilst every effort has been taken to ensure that the assumptions on which the forecasts are based are reasonable, the forecasts may be affected by incorrect assumptions or by known or unknown risks and uncertainties. The ultimate outcomes may differ substantially from these forecasts.

Country disclosures

Australia: Westpac holds an Australian Financial Services Licence (No. 233714). This material is provided to you solely for your own use and in your capacity as a wholesale client of Westpac

New Zealand: In New Zealand, Westpac Institutional Bank refers to the brand under which products New Zealand: In New Zealand, Westpac institutional Bank refers to the brand under which products and services are provided by either Westpac or Westpac New Zealand Limited ("WNZL"). Any product or service made available by WNZL does not represent an offer from Westpac or any of its subsidiaries (other than WNZL). Neither Westpac nor its other subsidiaries guarantee or otherwise support the performance of WNZL in respect of any such product. The current disclosure statements for the NewZealand branch of Westpac and WNZL can be obtained at the internet address www.westpac.co.nz.

China, Hong Kong, Singapore and India: This material has been prepared and issued for distribution in Singapore to institutional investors, accredited investors and expert investors (as defined in the applicable Singapore laws and regulations) only. Recipients in Singapore of this material should contact Westpac Singapore Branch in respect of any matters arising from, or in connection with, this material. Westpac Singapore Branch holds a wholesale banking licence and is subject to supervision by the Monetary Authority of Singapore. Westpac Hong Kong Branch holds a banking license and is subject to supervision by the Hong Kong Monetary Authority. Westpac Hong Kong branch also holds a license issued by the Hong Kong Securities and Futures Commission (SFC) for Type 1 and Type 4 regulated activities. This material is intended only to "professional investors" as defined in the Securities and Futures Ordinance and any rules made under that Ordinance. Westpac Shanghai and Beijing Branches hold banking licenses and are subject to supervision by the China Banking and Insurance Regulatory Commission (CBIRC). Westpac Mumbai Branch holds a banking license from Reserve Bank of India (RBI) and subject to regulation and supervision by the RBI.

UK: The contents of this communication, which have been prepared by and are the sole responsibility of Westpac Banking Corporation London and Westpac Europe Limited. Westpac (a) has its principal place of business in the United Kingdom at Camomile Court, 23 Camomile Street, London EC3A 7LL, and is registered at Cardiff in the UK (as Branch No. BRO0106), and (b) authorised and regulated by the Australian Prudential Regulation Authority in Australia. Westpac is authorised in the United Kingdom by the Prudential Regulation Authority. Westpac is subject to regulation by the Friancial Conduct Authority and limited regulation by the Prudential Regulation Authority. Details about the extent of our regulation by the Prudential Regulation Authority are available from us on request. Westpac Europe Limited is a company registered in England (number O5660023) and is authorised by the Prudential Regulation Authority and regulated by the Financial Conduct Authority.

This communication is being made only to and is directed at (a) persons who have professional experience in matters relating to investments who fall within Article 19(5) of the Financial Services and Markets Act 2000 (Financial Promotion) Order 2005 (the "Order") or (b) high net worth entities, and other persons to whom it may otherwise lawfully be communicated, falling within Article 49(2)(a) to (d) of the Order (all such persons together being referred to as "relevant persons"). Any person who is not a relevant person should not act or rely on this communication or any of its contents. The investments to which this communication relates are only available to and any invitation, offer or agreement to subscribe, purchase or otherwise acquire such investments will be engaged in only with, relevant persons. Any person who is not a relevant person should not act or rely upon this communication or any of its contents. In the same way, the information contained in this communication is intended for "eligible counterparties" and "professional clients" as defined by the rules of the Financial Conduc Authority and is not intended for "retail clients". With this in mind, Westpac expressly prohibits you from passing on the information in this communication to any third party. In particular this communication and, in each case, any copies thereof may not be taken, transmitted or distributed, directly or indirectly into any restricted jurisdiction. This communication is made in compliance with the Market Abuse Regulation (Regulation(EU) 596/2014).

Investment recommendations disclosure

The material may contain investment recommendations, including information recommending an investment strategy. Reasonable steps have been taken to ensure that the material is presented in a clear, accurate and objective manner. Investment Recommendations for Financial Instruments covered by MAR are made in compliance with Article 20 MAR. Westpac does not apply MAR Investment Recommendation requirements to Spot Foreign Exchange which is out of scope for MAR.

Unless otherwise indicated, there are no planned updates to this Investment Recommendation at the time of publication. Westpac has no obligation to update, modify or amend this Investment Recommendation or to notify the recipients of this Investment Recommendation should any information, including opinion, forecast or estimate set out in this Investment Recommendation change or subsequently become inaccurate.

Westpac will from time to time dispose of and acquire financial instruments of companies covered in this Investment Recommendation as principal and act as a market maker or liquidity provider in such financial instruments.

Westpac does not have any proprietary positions in equity shares of issuers that are the subject of an investment recor

Westpac may have provided investment banking services to the issuer in the course of the past 12 months.

Westpac does not permit any issuer to see or comment on any investment recommendation prior to its completion and distribution

Individuals who produce investment recommendations are not permitted to undertake any transactions in any financial instruments or derivatives in relation to the issuers covered by the investment recommendations they produce.

Westpac has implemented policies and procedures, which are designed to ensure conflicts of interests are managed consistently and appropriately, and to treat clients fairly

The following arrangements have been adopted for the avoidance and prevention of conflicts in interests associated with the provision of investment recommendations.

- Chinese Wall/Cell arrangements; (i)
- (ii) physical separation of various Business/Support Units;
- (iii) and well defined wall/cell crossing procedures;
- (iv) a "need to know" policy;
- documented and well defined procedures for dealing with conflicts of interest; (v)
- steps by Compliance to ensure that the Chinese Wall/Cell arrangements remain effective and that such arrangements are adequately monitored. (vi)

U.S: Westpac operates in the United States of America as a federally licensed branch, regulated by the Office of the Comptroller of the Currency. Westpac is also registered with the US Commodity Futures Trading Commission ("CFTC") as a Swap Dealer, but is neither registered as, or affiliated with, a Futures Commission Merchant registered with the US CFTC. Westpac Capital Markets, LLC ("WCM"), a wholly-owned subsidiary of Westpac, is a broker-dealer registered under the U.S. Securities Exchange Act of 1934 ('the Exchange Act') and member of the Financial Industry Regulatory Authority ('FINRA'). This communication is provided for distribution to U.S. institutional investors in reliance on the exemption from registration provided by Rule 15a-6 under the Exchange Act and is not subject to all of the independence and disclosure standards applicable to debt research reports prepared for retail investors in the United States. WCM is the U.S. disclaimers set out with respect to Westpac apply equally to WCM. If contents of this communication. All disclaimers set out with respect to Westpac apply equally to WCM. You would like to speak to someone regarding any security mentioned herein, please contact WCM on +1 212 389 1269. All disclaimers set out with respect to Westpac apply equally to WCM.

Investing in any non-U.S. securities or related financial instruments mentioned in this communication may present certain risks. The securities of non-U.S. issuers may not be registered with, or be subject to the regulations of, the SEC in the United States. Information on such non-U.S. securities or related financial instruments may be limited. Non-U.S. companies may not subject to audit and reporting standards and regulatory requirements comparable to those in effect in the United States. The value of any investment or income from any securities or related derivative instruments denominated in a currency other than U.S. dollars is subject to exchange rate fluctuations that may have a positive or adverse effect on the value of or income from such securities or related derivative instruments.

The author of this communication is employed by Westpac and is not registered or qualified as a research analyst, representative, or associated person under the rules of FINRA, any other U.S. self-regulatory organisation, or the laws, rules or regulations of any State. Unless otherwise specifically stated, the views expressed herein are solely those of the author and may differ from the information, views or analysis expressed by Westpac and/or its affiliates.