### The fickle NZD

Dairy prices showed signs of stabilisation in last night's GDT auction. The headline trade weighted index fell 0.6%, which included a 3.4% lift in whole milk powder prices, the first upward move in WMP prices since mid-June, although clearly not nearly enough to make up for the 26% decline seen in prices over July and early August. In contrast, skim milk powder prices fell sharply.

But while any sign of a stabilisation in dairy prices will be welcomed by those in the dairy sector, there also remained little sign that buyers expect prices to rise strongly in the near future. For example WMP, buyers were only slightly more willing to pay more for product with later delivery dates.

After the last couple auction results (which included a more than 10% fall in WMP prices a fortnight ago), we've shaved 20c off our payout forecast for this season, moving to a milk price of \$5.80. Fonterra last revised its own milk price forecast on the 29 July (moving from \$7.00 to \$6.00). It could take the opportunity to announce any further changes to this outlook around the time its 2014 financial results are released on 24 September.

Achieving a \$5.80 milk price still relies on both a strong rebound in commodity prices by year's end, and a small drop in the NZD. Should either of these factors fail to live up to our expectations, the final payout for the 2014/15 season could still be south of \$5.80. Of course the reverse is also true. An unexpectedly sharp fall in the NZD or a faster rebound in dairy prices would see us moving our forecast upwards.

The strong NZD has been a cause of consternation for farmers and growers in recent months. Dairy farmers and forestry owners in particular have watched international prices for their products tumbling, while the NZD peaked above 88c in July and has subsequently dropped only a little to around 84c.

But while commodity prices are one important driver of the exchange rate, they are by no means the only factor at play. Other important influences on the NZD include New Zealand's interest rates compared to interest rates in the rest of the world (and the outlook for both) and relative economic growth prospects. In addition market sentiment (appetite for risk) can also play a big role at times.

Over much of 2014 the strong domestic economy has required the RBNZ to raise interest rates at a fairly rapid clip, as well as clearly communicating its view that even at current levels (now 1% higher than where they started the year) interest rates are still too low. What's more, offshore events also supported a stronger NZD. In Europe the European Central Bank was forced to undertake further stimulus measures to try and free up lending/credit channels, while in the US markets pared back their expectations of the pace eventual Fed tightening.

If anything, the NZD could have gone higher, given where the terms of trade got to. Now, with the terms of trade falling, some but not all of the strength has come out of the currency. The NZD has fallen from

above 88c to almost 84c today. And we think there is room for the NZD to fall further yet. While the RBNZ remains in pause mode, and currency markets dwell on what lower dairy prices mean for the NZ economy, we're forecasting the NZD/USD to average 83c over the remainder of the year. The Reserve Bank too has been railing against the strength of the Kiwi, using increasingly more aggressive language to signal its discomfort describing the currency as "unjustifiable" and "unsustainable" leading us to conclude it was seriously contemplating intervention (selling NZ dollars to try and lower the value of the currency). But the improving outlook for commodities on the back of a more buoyant Chinese consumer next year, could see the NZD rise a little in the New Year. We're unlikely to see a markedly weaker NZD until 2016 after central banks in the US and Australia have launched their tightening cycles and markets start to look forward to an eventual easing cycle from the Reserve Bank.

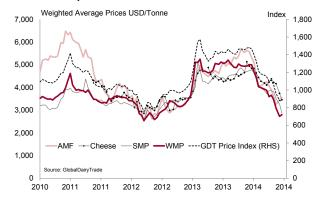
#### GlobalDairyTrade Auction Results, 20 August

	Change since last auction	Price USD/Tonne
Anhydrous Milk Fat (AMF)	3.6%	\$3,566
Butter Milk Power (BMP)	-2.5%	\$3,886
Butter	4.9%	\$2,940
Skim Milk Powder (SMP)	-12.0%	\$2,874
Whole Milk Powder (WMP)	3.4%	\$2,804
Cheddar	-7.9%	\$3,453
GDT Price Index	-0.6%	

#### **Payout Forecast Table**

	2013/14		2014/15		2015/16
	Fonterra	Westpac	Fonterra	Westpac	Westpac
Milk Price	\$8.40	\$8.40	\$6.00	\$5.80	\$6.60

#### **GDT** auction prices



Anne Boniface, Senior Economist

# Beyond the farm gate

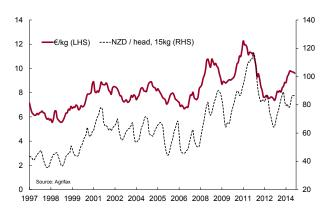


#### Lamb

	Current price level compared to 10 year average	Next 6 months
Trend	Average	7

Beef and Lamb New Zealand's 2014 stock survey recorded a 3.2% decline in sheep numbers (to 29.8million) in the year to June 2014. But with ewe condition and feed supplies more favourable at mating this year, the lamb crop is expected to remain fairly flat (up just 0.3%) despite a decline in breeding ewe numbers.

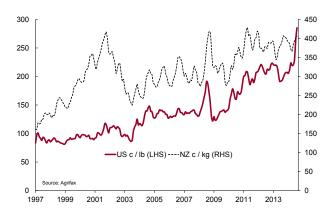
Improved lamb prices this year are likely to continue to encourage ongoing productivity gains in the sector. Demand for NZ exports in traditional markets such as the UK appears to have remained relatively buoyant, despite a strong lift in domestic slaughter there. Coupled with solid demand from emerging markets, this has supported prices. With Australian production expected to moderate next season, the outlook for prices going forward remains favourable.



#### Beef

Current price level compared to 10 year average		Next 6 months	
Trend	High	<b>→</b>	

Beef prices have remained elevated in the last few weeks, as tight US supplies continue to dominate markets. USDA data shows that on July 1st this year, cattle inventories were at their lowest level since this particular survey began in 1973. While numbers are expected to grind higher on the back of record prices, improved pasture conditions and lower fed costs, this will take time. In the meantime, producers in Australia and New Zealand remain well placed to fill the gaps. Locally, favourable prices and climatic conditions helped support the first increase in beef cattle numbers since 2006/07 in Beef and Lamb New Zealand's 2014 stock survey. Beef cattle numbers were up 1.6% in the year, with the bulk of the increase coming from herds in the North Island.

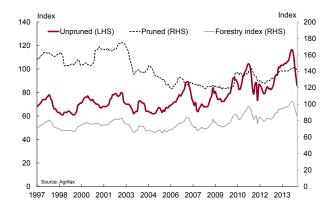


NB: Trend arrows indicate direction of change in world prices.

#### **Forestry**

	Current price level compared to 10 year average	Next 6 months
Trend	Average	7

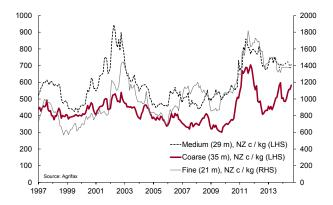
Like dairy prices, log prices have been a bellwether of Chinese demand. Unpruned log prices fell another 8% on the Agrifax measure in July, and are now down 26% from their March highs. The slowing housing market in China has weighed on demand, leaving middlemen caught with unexpectedly large inventories. There have been anecdotal reports that these inventories are now starting to stabilise. If this trend continues it should provide some support to prices going forward though a significant recovery prices is likely to rely on an improved Chinese housing market.



#### Wool

	Current price level compared to 10 year average	Next 6 months
Trend	Above Average	<b>→</b>

Coarse wool prices remained broadly unchanged over the last month. Locally, supplies are reported to be tight. The improvement in coarse wool prices has seen the premium between fine and coarse wool prices decline, but it is not yet back to the late 2013 lows. The theme of tight supply also continues globally. In their most recent forecasts, ABARES expects Australian wool production to reach a record low in the 2014/15 season on the back of a significant reduction in the national flock.



### Westpac economics team contact details

**Dominick Stephens**, Chief Economist +64 9 336 5671

**Michael Gordon**, Senior Economist +64 9 336 5670

Felix Delbrück, Senior Economist +64 9 336 5668

**Anne Boniface**, Senior Economist +64 9 336 5669

Any questions email: economics@westpac.co.nz

## Disclaimer

Things you should know: Each time someone visits our site, data is captured so that we can accurately evaluate the quality of our content and make improvements for you. We may at times use technology to capture data about you to help us to better understand you and your needs, including potentially for the purposes of assessing your individual reading habits and interests to allow us to provide suggestions regarding other reading material which may be suitable for you.

If you are located in Australia, this material and access to this website is provided to you solely for your own use and in your own capacity as a wholesale client of Westpac Institutional Bank being a division of Westpac Banking Corporation ABN 33 007 457 141 AFSL 233714 ('Westpac'). If you are located outside of Australia, this material and access to this website is provided to you as outlined below.

This material and this website contain general commentary only and does not constitute investment advice. Certain types of transactions, including those involving futures, options and high yield securities give rise to substantial risk and are not suitable for all investors. We recommend that you seek your own independent legal or financial advice before proceeding with any investment decision. This information has been prepared without taking account of your objectives, financial situation or needs. This material and this website may contain material provided by third parties. While such material is published with the necessary permission none of Westpac or its related entities accepts any responsibility for the accuracy or completeness of any such material. Although we have made every effort to ensure the information is free from error, none of Westpac or its related entities warrants the accuracy, adequacy or completeness of the information, or otherwise endorses it in any way. Except where contrary to law, Westpac and its related entities intend by this notice to exclude liability for the information. The information is subject to change without notice and none of Westpac or its related entities is under any obligation to update the information or correct any inaccuracy which may become apparent at a later date. The information contained in this material and this website does not constitute an offer, a solicitation of an offer, or an inducement to subscribe for, purchase or sell any financial instrument or to enter a legally binding contract. Past performance is not a reliable indicator of future performance. The forecasts given in this material and this website are predictive in character. Whilst every effort has been taken to ensure that the assumptions on which the forecasts are based are reasonable, the forecasts may be affected by incorrect assumptions or by known or unknown risks and uncertainties. The ultimate outcomes may differ substantially from these forecasts.

Transactions involving carbon give rise to substantial risk (including regulatory risk) and are not suitable for all investors. We recommend that you seek your own independent legal or financial advice before proceeding with any investment decision. This information has been prepared without taking account of your objectives, financial situation or needs. Statements setting out a concise description of the characteristics of carbon units, Australian carbon credit units and eligible international emissions units (respectively) are available at www.cleanenergyregulator.gov.au as mentioned in section 202 of the Clean Energy Act 2011, section 162 of the Carbon Credits (Carbon Farming Initiative) Act 2011 and section 61 of the Australian National Registry of Emissions Units Act 2011. You should consider each such statement in deciding whether to acquire, or to continue to hold, any carbon unit, Australian carbon credit unit or eligible international emissions unit.

#### Additional information if you are located outside of Australia

New Zealand: The current disclosure statement for the New Zealand division of Westpac Banking Corporation ABN 33 007 457 141 or Westpac New Zealand Limited can be obtained at the internet address www.westpac.co.nz. Westpac Institutional Bank products and services are provided by either Westpac Banking Corporation ABN 33 007 457 141 incorporated in Australia (New Zealand division) or Westpac New Zealand Limited. For further information please refer to the Product Disclosure Statement (available from your Relationship Manager) for any product for which a Product Disclosure Statement is required, or applicable customer agreement. Download the Westpac NZ QFE Group Financial Advisers Act 2008 Disclosure Statement at www.westpac.co.nz.

China, Hong Kong, Singapore and India: Westpac Singapore Branch holds a wholesale banking licence and is subject to supervision by the Monetary Authority of Singapore. Westpac Hong Kong Branch holds a banking license and is subject to supervision by the Hong Kong Monetary Authority. Westpac Hong Kong branch also holds a license issued by the Hong Kong Securities and Futures Commission (SFC) for Type 1 and Type 4 regulated activity.

## Disclaimer continued

Westpac Shanghai and Beijing Branches hold banking licenses and are subject to supervision by the China Banking Regulatory Commission (CBRC). Westpac Mumbai Branch holds a banking license from Reserve Bank of India (RBI) and subject to regulation and supervision by the RBI.

U.K.: Westpac Banking Corporation is registered in England as a branch (branch number BR000106), and is authorised and regulated by the Australian Prudential Regulatory Authority in Australia. WBC is authorised in the United Kingdom by the Prudential Regulation Authority. WBC is subject to regulation by the Financial Conduct Authority and limited regulation by the Prudential Regulation Authority in the United Kingdom. Details about the extent of our regulation by the Prudential Regulation Authority are available from us on request. Westpac Europe Limited is a company registered in England (number 05660023) and is authorised by the Prudential Regulation Authority and regulated by the Financial Conduct Authority and the Prudential Regulation Authority. This material and this website and any information contained therein is directed at a) persons who have professional experience in matters relating to investments falling within Article 19(1) of the Financial Services Act 2000 (Financial Promotion) Order 2005 or (b) high net worth entities, and other persons to whom it may otherwise be lawfully communicated, falling within Article 49(1) of the Order (all such persons together being referred to as "relevant persons"). The investments to which this material and this website relates are only available to and any invitation, offer or agreement to subscribe, purchase or otherwise acquire such investments will be engaged in only with, relevant persons. Any person who is not a relevant person should not act or rely upon this material and this website or any of its contents. In the same way, the information contained in this material and this website is intended for "eligible counterparties" and "professional clients" as defined by the rules of the Financial Services Authority and is not intended for "retail clients". With this in mind, Westpac expressly prohibits you from passing on the information in this material and this website to any third party. In particular this material and this website, website content and, in each case, any copies thereof may not be taken. transmitted or distributed, directly or indirectly into any restricted jurisdiction.

U.S.: Westpac operates in the United States of America as a federally licensed branch, regulated by the Office of the Comptroller of the Currency. Westpac is also registered with the US Commodity Futures Trading Commission ("CFTC") as a Swap Dealer, but is neither registered as, or affiliated with, a Futures Commission Merchant registered with the US CFTC. Westpac Capital Markets, LLC ('WCM'), a wholly-owned subsidiary of Westpac, is a broker-dealer registered under the U.S. Securities Exchange Act of 1934 ('the Exchange Act') and member of the Financial Industry Regulatory Authority ('FINRA'). This communication is provided for distribution to U.S. institutional investors in reliance on the exemption from registration provided by Rule 15a-6 under the Exchange Act and is not subject to all of the independence and disclosure standards applicable to debt research reports prepared for retail investors in the United States. WCM is the U.S. distributor of this communication and accepts responsibility for the contents of this communication. If you would like to speak to someone regarding any security mentioned herein, please contact WCM on +1 212 389 1269. All disclaimers set out with respect to Westpac apply equally to WCM.

Investing in any non-U.S. securities or related financial instruments mentioned in this communication may present certain risks. The securities of non-U.S. issuers may not be registered with, or be subject to the regulations of, the SEC in the United States. Information on such non-U.S. securities or related financial instruments may be limited. Non-U.S. companies may not be subject to audit and reporting standards and regulatory requirements comparable to those in effect in the United States. The value of any investment or income from any securities or related derivative instruments denominated in a currency other than U.S. dollars is subject to exchange rate fluctuations that may have a positive or adverse effect on the value of or income from such securities or related derivative instruments.

The author of this communication is employed by Westpac and is not registered or qualified as a research analyst, representative, or associated person under the rules of FINRA, any other U.S. self-regulatory organisation, or the laws, rules or regulations of any State. Unless otherwise specifically stated, the views expressed herein are solely those of the author and may differ from the information, views or analysis expressed by Westpac and/or its affiliates.

For the purposes of Regulation AC only: Each analyst whose name appears in this report certifies that (1) the views expressed in this report accurately reflect the personal views of the analyst about any and all of the subject companies and their securities and (2) no part of the compensation of the analyst was, is, or will be, directly or indirectly related to the specific views or recommendations in this report.