

ECONOMIC BULLETIN

New Zealand residential construction update, March 2024.



15 Mar 2024 | **Satish Ranchhod**, Senior Economist | +64 9 336 5668 | +64 21 710 852 | satish.ranchhod@westpac.co.nz

We're going to need lots of houses

The big swings in New Zealand's population are having a major impact on housing market pressures. On top of existing shortages, New Zealand is going to need around 125,000 additional homes over the next five years to keep up with population growth. And that's assuming net migration slows from its current record highs. However, despite increases in the population, construction activity is turning down.

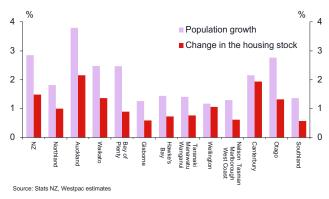
The past few years have shown that New Zealand can build houses at a rapid pace if economic conditions are supportive. But until interest rates decline and house price growth picks up again, developers will remain cautious about bringing new projects to market. In addition, with large scale home building needed, adequate infrastructure and a supportive planning environment will be necessary to encourage development activity.

Packing them in.

New Zealand has been building homes at a rapid pace, with over \$80b of residential building work completed since 2020. Although uneven across regions, that's allowed us to eat away at the housing shortages that had built up during the decade prior to the pandemic.

However, the pressure on New Zealand's housing stock is not going away. In fact, some of the progress we've made on housing shortages in recent years has been reversed. Over 2023, New Zealand's population grew by a massive 145,000 people, signalling the need for around 55,000 additional houses. However, we estimate that over the past year the number of homes in New Zealand only increased by around 30,000.¹

Housing and population changes (2023)



New Zealand's population grew by 145,000 people over 2023, signalling the need for around 55,000 additional houses. However, we estimate that over the past year the number of homes in New Zealand only increased by around 30,000.

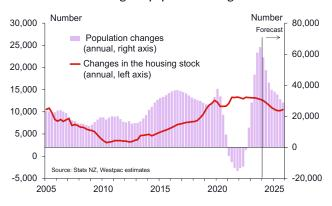
Taking a longer look back over the past five years, the region that has made the most progress on housing supply has been Auckland. Home building in our largest city has risen to elevated levels, with around 18,000 new homes completed in Auckland in the past year alone.

Crucially, Auckland has also seen much bigger swings in population growth than other regions. With around half of all migrants settling in Auckland, the pandemic-related closure of the border saw population growth in the region plummet in recent years. In fact, between 2020 and 2022, Auckland's population declined by nearly 22,000 people. That's allowed Auckland to catch up on the underbuilding of homes relative to population growth that we saw between 2011 and 2019. Even so, Auckland's housing market remains tight – for every 1000 people, there are around 50 fewer homes in Auckland than in other parts

¹ Westpac estimates of housing supply, including an adjustment for demolitions

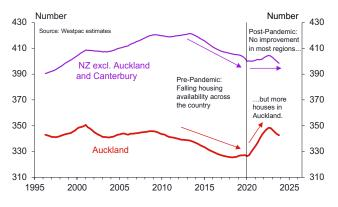
of the country. That's similar to the pattern seen in other countries like Australia, with major metropolitan areas typically having higher population density, as well as higher housing costs.

Auckland home building and population changes



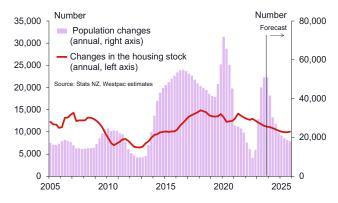
In most other parts of the country, progress on housing supply has been much slower. Far fewer new migrants tend to settle in the regions. As a result, the closure of the borders did not cause regional population growth to turn down like it did in Auckland. In fact, regions such as Northland, Waikato and the Bay of Plenty have all seen stronger than usual population growth in recent years. That's also meant that, even with high levels of home building, we haven't managed to work off the underbuilding of homes relative to population growth that developed in the years prior to the pandemic. We estimate that in areas outside of Auckland and Canterbury we're still short around 20,000 homes. Put differently, for every 1000 people in those regions, we now have 20 fewer homes for them to live in.

Population density by region - houses per 1000 people



The exception to this pattern is Canterbury, where a supportive planning environment in the wake of the devastating earthquakes in 2010 and 2011 has helped to underpin an extended period of rapid home construction. Notably, that large increase in housing supply has been associated with lower house price growth than in other major centres, with a related lift in housing affordability.

Home building and population changes – regions outside of Auckland and Canterbury



For every 1000 people in areas outside of Auckland and Canterbury, we now have 20 fewer homes for them to live in.

The population boom is starting to cool, but we're still seeing strong increases.

Annual net migration inflows actually peaked at 141,000 back in November, and they have already eased to 134,000 in the year to January. Those numbers are set to continue falling over the coming years. New Zealand's labour market is cooling, and over time that will make us less attractive to new migrants. The Government has also signalled its intentions to tighten entry requirements for migrants.

At the same time, the number of people leaving our shores is pushing higher. Many young New Zealanders who delayed travelling abroad during the pandemic are now packing their bags. On top of that, over the next few years many of the migrants who entered the country on temporary visas will start to return home (though large numbers will also make the jump to permanent residency).

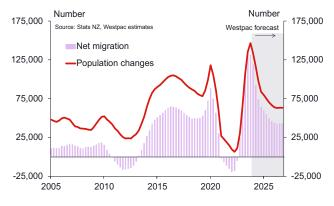
The above trends are likely to see net migration easing back over time. However, we could still see some strong inflows in the near term.

Even assuming population growth slows back to historic averages of around 1.2% per annum, we would still see our population growing by around 60,000 to 70,000 people each year. And that means New Zealand is going to need a lot more houses.

On top of the existing housing shortfall, we'll need an additional 125,000 homes over the next five years to keep up with population growth. And since many of the homes that are being built are 'replacements' (where an existing home is demolished to make way for two or more new dwellings), the amount of new homes we'll need to build will be even higher – likely closer to 150,000.²

² Those estimates assume population growth slows to around average rates of 1.2% per annum. We also assume an average of 2.9 people per dwelling in Auckland and an average of 2.4 people in other parts of the country.

Population changes and net migration (annual)

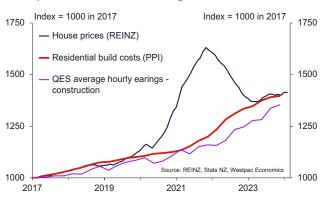


Construction activity slowing in the face of financial headwinds.

Despite rapid population growth, construction activity is actually turning down. Dwelling consent numbers have fallen nearly 30% over the past year and many businesses in the construction sector have reported a drop in forward orders.

Underlying that downturn in building activity are tougher financial conditions in the building sector. Most importantly, the past couple of years have seen the housing market going from red-hot to ice-cold, with sales low and prices down 13% from their peaks in 2021. At the same time, interest rates, labour costs and the cost of materials have all risen sharply. Combined, those conditions mean that developers are reluctant to bring new projects to market. It also means that we're likely to see a higher than usual proportion of planned projects being cancelled.

House prices and residential building costs



We don't expect that actual home building will fall as sharply as consent issuance has. That's because earlier shortages of materials and staff, as well as stretched capacity more generally, acted as a brake on how much work could be completed in recent years. As a result, although consent issuance rocketed higher over the past few years, building activity rose much more modestly. Now, while forward orders are declining, many firms are still working through existing pipelines of planned work. Even so, New Zealand is still likely to see a sizeable

slowdown in home building activity over the next few years. We've already seen residential construction levels falling nearly 10% from their peaks, and over the coming year, we're forecasting a further 10% decline. That would be the sharpest slowdown since the Global Financial Crisis in 2008/09 when residential construction activity fell by 30%.

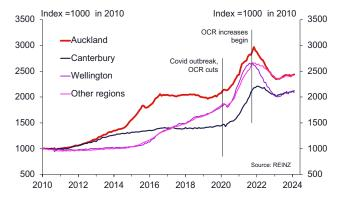
Residential building and consent numbers



Weak house price growth will be a drag on new housing supply.

The strength of the housing market will be crucial for determining the extent and duration of the downturn in residential construction. Despite the large increases in the population over the past year, to date conditions in the housing market have remained subdued. In addition to earlier uncertainty about last year's election, that softness in the housing market has been due to the high level of interest rates and related weakness in economic activity, which together have seen buyers remaining on the sidelines. Until house price growth picks up, it's likely that developers will remain cautious about bringing new projects to market.

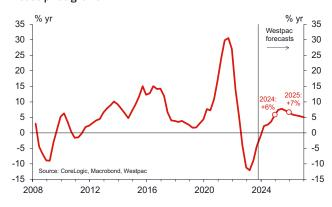
House prices by region



We expect that house price growth will pick up through the back part of this year as we get closer to an eventual easing in interest rates by the RBNZ (Westpac expects that the RBNZ will begin to cut the OCR from early 2025). That will be reinforced by the large increases in the population over the past few years. House price growth is also likely to be boosted by the reintroduction of interest deductibility for rental properties and the reduction in the 'bright line' holding period for taxing capital gains, both of which are likely to boost demand by investors.

As the eventual recovery in the housing market begins to take hold, we expect that construction activity will also start to turn higher. However, building levels will need to remain elevated for several years to keep up with the needs of our growing population. And continued rapid home building means we're unlikely to see much (if any) relief in terms of build costs, which have risen by more than 25% since 2020.

House price growth



We're going to need more than just houses.

A complicating factor for increasing housing supply is the state of our infrastructure. And on this front, there are no easy – or cheap – solutions. The pressure on our existing infrastructure is continuing to mount as our population grows. Recent work from the New Zealand Infrastructure Commission has highlighted that renewal spending may be falling behind depreciation costs for many assets, including local roads, electricity and gas distribution networks, and water networks. That means these assets may be wearing out faster than they are being renewed.³

Similarly, for many greenfields development substantial horizontal infrastructure is needed, including water, transport and power networks. Getting that in place can be a protracted process and can significantly add to costs.

Regardless of whether increased housing supply comes about through greenfields development or greater densification, we're going to face challenges to build liveable cities. In addition to adequate infrastructure, we'll need a concerted focus on meeting the growing social needs of our communities, including the provision of health services, schools and green spaces.

Even with net migration slowing, New Zealand's population is set to grow by around 60,000 to 70,000 people per annum. That means we'll need around 125,000 additional homes over the next five years just to keep up with population growth.

³ New Zealand Infrastructure Commission, "Build or maintain? New Zealand's infrastructure asset value, investment, and depreciation, 1990–2022," February 2024

CONTACT

Westpac Economics Team | westpac.co.nz/economics | economics@westpac.co.nz

Kelly Eckhold, Chief Economist | +64 9 348 9382 | +64 21 786 758 | kelly.eckhold@westpac.co.nz

Satish Ranchhod, Senior Economist | +64 9 336 5668 | +64 21 710 852 | satish.ranchhod@westpac.co.nz

Darren Gibbs, Senior Economist | +64 9 367 3368 | +64 21 794 292 | darren.gibbs@westpac.co.nz

Michael Gordon, Senior Economist | +64 9 336 5670 | +64 21 749 506 | michael.gordon@westpac.co.nz

Paul Clark, Industry Economist | +64 9 336 5656 | +64 21 713 704 | paul.clark@westpac.co.nz

Past performance is not a reliable indicator of future performance. The forecasts given in this document are predictive in character. Whilst every effort has been taken to ensure that the assumptions on which the forecasts are based are reasonable, the forecasts may be affected by incorrect assumptions or by known or unknown risks and uncertainties. The ultimate outcomes may differ substantially from these forecasts.

DISCLAIMER

Things you should know.

Westpac Institutional Bank is a division of Westpac Banking Corporation ABN 33 007 457 141 ('Westpac').

Disclaimer.

This material contains general commentary, and market colour. The material does not constitute investment advice. Certain types of transactions, including those involving futures, options and high yield securities give rise to substantial risk and are not suitable for all investors. We recommend that you seek your own independent legal or financial advice before proceeding with any investment decision. This information has been prepared without taking account of your objectives, financial situation or needs. This material may contain material provided by third parties. While such material is published with the necessary permission none of Westpac or its related entities accepts any responsibility for the accuracy or completeness of any such material. Although we have made every effort to ensure the information is free from error, none of Westpac or its related entities warrants the accuracy, adequacy or completeness of the information, or otherwise endorses it in any way. Except where contrary to law, Westpac and its related entities intend by this notice to exclude liability for the information. The information is subject to change without notice and none of Westpac or its related entities is under any obligation to update the information or correct any inaccuracy which may become apparent at a later date. The information contained in this material does not constitute an offer, a solicitation of an offer, or an inducement to subscribe for, purchase or sell any financial instrument or to enter a legally binding contract. Past performance is not a reliable indicator of future performance. Whilst every effort has been taken to ensure that the assumptions on which the forecasts are based are reasonable, the forecasts may be affected by incorrect assumptions or by known or unknown risks and uncertainties. The ultimate outcomes may differ substantially from these forecasts.

Country disclosures.

Australia: Westpac holds an Australian Financial Services Licence (No. 233714). This material is provided to you solely for your own use and in your capacity as a wholesale client of Westpac.

New Zealand: In New Zealand, Westpac Institutional Bank refers to the brand under which products and services are provided by either Westpac or Westpac New Zealand Limited ("WNZL"). Any product or service made available by WNZL does not represent an offer from Westpac or any of its subsidiaries (other than WNZL). Neither Westpac nor its other subsidiaries guarantee or otherwise support the performance of WNZL in respect of any such product. The current disclosure statements for the New Zealand branch of Westpac and WNZL can be obtained at the internet address www.westpac.co.nz.

China, Hong Kong, Singapore and India: This material has been prepared and issued for distribution in Singapore to institutional investors, accredited investors and expert investors (as defined in the applicable Singapore laws and regulations) only. Recipients in Singapore of this material should contact Westpac Singapore Branch in respect of any matters arising from, or in connection with, this material. Westpac Singapore Branch holds a wholesale banking licence and is subject to supervision by the Monetary Authority of Singapore. Westpac Hong Kong Branch holds a banking license and is subject to supervision by the Hong Kong Monetary Authority. Westpac Hong Kong branch also holds a license issued by the Hong Kong Securities and Futures Commission (SFC) for Type 1 and Type 4 regulated activities. This material is intended only to "professional investors" as defined in the Securities and Futures Ordinance and any rules made under that Ordinance. Westpac Shanghai and Beijing Branches hold banking licenses and are subject to supervision by the China Banking and Insurance Regulatory Commission (CBIRC). Westpac Mumbai Branch holds a banking license from Reserve Bank of India (RBI) and subject to regulation and supervision by the RBI.

UK: The contents of this communication, which have been prepared by and are the sole responsibility of Westpac Banking Corporation London and Westpac Europe Limited. Westpac (a) has its principal place of business in the United Kingdom at Camomile Court, 23 Camomile Street, London EC3A 7LL, and is registered at Cardiff in the UK (as Branch No. BR00106), and (b) authorised and regulated by the Australian Prudential Regulation Authority in Australia. Westpac is authorised in the United Kingdom by the Prudential Regulation Authority. Westpac is subject to regulation by the Financial Conduct Authority and limited regulation by the Prudential Regulation Authority. Details about the extent of our regulation by the Prudential Regulation Authority are available from us on request. Westpac Europe Limited is a company registered in England (number 05660023) and is authorised by the Prudential Regulation Authority and regulated by the Financial Conduct Authority and the Prudential Regulation Authority.

This communication is being made only to and is directed at (a) persons who have professional experience in matters relating to investments who fall within Article 19(5) of the Financial Services and Markets Act 2000 (Financial Promotion) Order 2005 (the "Order") or (b) high net worth entities, and other persons to whom it may otherwise lawfully be communicated, falling within Article 49(2)(a) to (d) of the Order (all such persons together being referred to as "relevant persons"). Any person who is not a relevant person should not act or rely on this communication or any of its contents. The investments to which this communication relates are only available to and any invitation, offer or agreement to subscribe, purchase or otherwise acquire such investments will be engaged in only with, relevant persons. Any person who is not a relevant person should not act or rely upon this communication or any of its contents. In the same way, the information contained in this communication is intended for "eligible counterparties" and "professional clients" as defined by the rules of the Financial Conduct Authority and is not intended for "retail clients". With this in mind, Westpac expressly prohibits you from passing on the information in this communication to any third party. In particular this communication and, in each case, any copies thereof may not be taken, transmitted or distributed, directly or indirectly into any restricted jurisdiction. This communication is made in compliance with the Market Abuse Regulation (Regulation(EU) 596/2014).

Investment recommendations disclosure.

The material may contain investment recommendations, including information recommending an investment strategy. Reasonable steps have been taken to ensure that the material is presented in a clear, accurate and objective manner. Investment Recommendations for Financial Instruments covered by MAR are made in compliance with Article 20 MAR. Westpac does not apply MAR Investment Recommendation requirements to Spot Foreign Exchange which is out of scope for MAR.

Unless otherwise indicated, there are no planned updates to this Investment Recommendation at the time of publication. Westpac has no obligation to update, modify or amend this Investment Recommendation or to notify the recipients of this Investment Recommendation should any information, including opinion, forecast or estimate set out in this Investment Recommendation change or subsequently become inaccurate.

Westpac will from time to time dispose of and acquire financial instruments of companies covered in this Investment Recommendation as principal and act as a market maker or liquidity provider in such financial instruments.

Westpac does not have any proprietary positions in equity shares of issuers that are the subject of an investment recommendation.

Westpac may have provided investment banking services to the issuer in the course of the past 12 months.

Westpac does not permit any issuer to see or comment on any investment recommendation prior to its completion and distribution.

Individuals who produce investment recommendations are not permitted to undertake any transactions in any financial instruments or derivatives in relation to the issuers covered by the investment recommendations they produce.

Westpac has implemented policies and procedures, which are designed to ensure conflicts of interests are managed consistently and appropriately, and to treat clients fairly.

The following arrangements have been adopted for the avoidance and prevention of conflicts in interests associated with the provision of investment recommendations.

- (i) Chinese Wall/Cell arrangements;
- (ii) physical separation of various Business/Support Units;
- (iii) and well defined wall/cell crossing procedures;
- (iv) a "need to know" policy;
- documented and well defined procedures for dealing with conflicts of interest;
- (vi) steps by Compliance to ensure that the Chinese Wall/Cell arrangements remain effective and that such arrangements are adequately monitored.

U.S: Westpac operates in the United States of America as a federally licensed branch, regulated by the Office of the Comptroller of the Currency. Westpac is also registered with the US Commodity Futures Trading Commission ("CFTC") as a Swap Dealer, but is neither registered as, or affiliated with, a Futures Commission Merchant registered with the US CFTC. Westpac Capital Markets, LLC ('WCM'), a wholly-owned subsidiary of Westpac, is a broker-dealer registered under the U.S. Securities Exchange Act of 1934 ('the Exchange Act') and member of the Financial Industry Regulatory Authority ('FINRA'). This communication is provided for distribution to U.S. institutional investors in reliance on the exemption from registration provided by Rule 15a-6 under the Exchange Act and is not subject to all of the independence and disclosure standards applicable to debt research reports prepared for retail investors in the United States. WCM is the U.S. distributor of this communication and accepts responsibility for the contents of this communication. All disclaimers set out with respect to Westpac apply equally to WCM. If you would like to speak to someone regarding any security mentioned herein, please contact WCM on +1 212 389 1269. All disclaimers set out with respect to Westpac apply equally to WCM.

Investing in any non-U.S. securities or related financial instruments mentioned in this communication may present certain risks. The securities of non-U.S. issuers may not be registered with, or be subject to the regulations of, the SEC in the United States. Information on such non-U.S. securities or related financial instruments may be limited. Non-U.S. companies may not subject to audit and reporting standards and regulatory requirements comparable to those in effect in the United States. The value of any investment or income from any securities or related derivative instruments denominated in a currency other than U.S. dollars is subject to exchange rate fluctuations that may have a positive or adverse effect on the value of or income from such securities or related derivative instruments.

The author of this communication is employed by Westpac and is not registered or qualified as a research analyst, representative, or associated person under the rules of FINRA, any other U.S. self-regulatory organisation, or the laws, rules or regulations of any State. Unless otherwise specifically stated, the views expressed herein are solely those of the author and may differ from the information, views or analysis expressed by Westpac and/or its affiliates.

